
Duette[®] Shades







Luxaflex has been adding style and sophistication to New Zealand windows since the 1950s.


Our design heritage is founded on innovation for today and tomorrow while taking care to celebrate the beauty in the details. To us, form and function are synonymous. Consistently pushing the boundaries, we are proud to be the market leaders in daylight regulation and solar heat control solutions.











Duette[®] Shades

Duette Shades are the premier brand of 'honeycomb' or 'cellular' shades. They're made of two or more layers of pleated, reinforced fabrics bonded together and joined at the pleats to form compartments of trapped air. Durable, elegant and versatile, Duette Shades provide the ultimate design with maximum functionality.

Excellent insulation	Dubbed "the designer alternative to double glazing", Duette Shades cells form insulating air traps, while the fabric can reflect heat. The overall effect is to help keep a home warm in winter and cool in summer.
Specialty shapes	Duette Shades can be fitted to almost any shaped window, including semi-circles and bays. They can be mounted inside or outside frames, and horizontally on skylights. And with a small stack height, they are perfect for ranch sliders and unobstructed views.
Highly durable	They may look delicate, but Duette Shades fabrics are made from a very hard wearing material called spun bonded polyester. The cords, rails and internal mechanisms are precisely engineered to exquisite finishes.




Naturally dust repellent

Duette Shades are made from anti-static, dust resistant fabric that repels dirt and dust. This not only means that cleaning is easy, but you can also breathe easy with Duette Shades.

Simple & beautiful

Duette Shades are aesthetically pleasing. Their linear shape looks crisp and clean; the honeycomb profile creates interesting shapes with tones of highlight and shade on the blinds themselves.



Duette® Architella® Shades

The concept of Honeycomb Cellular Construction is taken to the ultimate with Duette Architella Shades; three internal air pockets for high performance window insulation. When Duette Architella Shades go up, power bills come down.

Energy efficiency	A fully recessed, reveal mounted Duette Architella Shades can increase the R-value of a 3mm single glazed window from 0.13 to 0.78, reducing heat transfer by 83%. Independent modelling has shown that this, in turn, can reduce an average home's heating costs by up to 43.3%.*
Configuration	As well as the standard Up/Down configuration, you can choose Top Down/Bottom Up shades or Duo-Lite shades that incorporate a Sheer for the day and Blockout for the night.
Sound control	Because of their cellular construction, Duette Architella Shades help reduce the transmission of noise by breaking up internal sound waves, therefore reducing the amount of sound reflection internally, resulting in a lower noise floor, improving the noise quality in the environment.
Beautiful fabrics	Duette Architella Shades have an exclusive range of Blockout and Translucent fabrics. These fabrics are highly regarded by interior designers, for both residential and commercial applications.

^{*}Savings are based on the installation of fully recessed, reveal mounted Duette Architella Shade with 20mm Panache Blockout fabric in an average home in Sydney, compared with the House Energy Rating standard of Holland Blinds from AccuRate, in that home. These calculations have been modelled by an independent third party. Savings will vary based on the window type and installation





The details

Fabric Options

With a focus on beauty and durability, the Luxaflex Duette fabric collection is designed to offer a variety of fabrics to coordinate with today's interiors. We maintain an extensive collection, continually revising and launching new ranges to meet the needs of today's interiors. Available in an assortment of colours, textures, sizes and opacities, you have the freedom to find something that works hard to elevate your space.




Blockout

These are fabrics that won't let any light through. Ideal for media rooms or bedrooms; paired with Duette Shades minimal light gap these excel anywhere people choose darkness.



Sheer

Sheer is a very see through fabric, like net curtains. It blocks very little light but does 'soften' and colour the view outside.



Translucent

These fabrics aren't see through but do let light in while protecting your furnishings from damaging UV. Enjoy the light while maintaining your privacy.

Configurations



Bottom Up

Features traditional operation where the bottom rail is raised to open the shades and lowered to close the shade.



Top Down

Top Down allows the shade to cover the lower part of the window whilst allowing light and view from the top. A great option for privacy.



Duo-Lite

Teams two separate fabric panels in one clever and seamless design, offering the ultimate day and night light and privacy control all in one headrail system.



Top Down / Bottom Up

Provides complete versatility allowing the shades to be open from the top, from the bottom, or even somewhere in between for the perfect balance of light and privacy.



LightLock®

Provides the next level in ultimate room darkening with patented

side channels that restrict the halo effect.

Operating Systems



UltraGlide®

UltraGlide features a click and walk away system using a retractable wand mechanism to raise and lower shades. With no cords, this is a perfect child safe option.



A cordless system with enhanced safety features for children and pets. The sleek handle is ergonomically designed for comfort and style, with an integrated high end look attachment. LiteRise includes two control handles for wider widths.



A simple and intuitive operating system featuring a continuous cord loop design. Perfect for large windows, simply pull down on the front of the continuous loop to raise your shade or pull down on the rear of the continuous loop to lower it.



PowerView® Automation

An innovative wireless system automates control and scheduling, operable via remote, smart devices, and voice control. Enhancing convenience, energy efficiency, and safety, Duette Shades can be powered by AA batteries, Li-Ion packs, or plug in transformers, ensuring ease of maintenance.



PowerView® SkyLift

Duette SkyLift with PowerView Automation is perfect for large, high windows. Combining energy efficiency and light control with smart technology, they're ideal for 20mm fabrics. Not suitable as a full blockout solution.

Standard Cord Lock

The cord operated mechanism raises and lowers the shade. Sideways pull locks in place at desired height; another pull releases and lowers the shade. Available in selected fabrics.



Stockist:

New Zealand Window Shades Head Office 15 Lady Ruby Drive, Auckland, 2013

P0800223224 Ecustomerservice@nzwindowshades.co.nz

 $\pmb{W} \, \text{luxaflex.co.nz}$

 $\label{lower} Luxaflex @ is a division of New Zealand Window Shades Ltd. @ Copyright 2024 New Zealand Window Shades Ltd. \\$

